


Support Bulletin: RASD-SB00001 Model: Roland MDX-40/JWX-10 Subject: Lubricating Guide Rails Date: 10/12/2007 Author: PG

The following document covers lubricating the XYZ guide rails of the MDX-40 & JWX-10. Lubrication is recommended every 500 – 1,000 hours.


<u>1. Turn off main power to the machine.</u>



2. Clean guide rails using a clean lint free rag.



3. Clean outside of bushings using clean lint free rag.



Disclaimer: All of the information contained in this document is based on the information available at the time of its creation. In no event will Roland ASD be liable to you for any damages, including damages for loss of business profits, business interruption, loss of business information and the like arising out of the use of or inability to use these materials.




Support Bulletin: RASD-SB00001 Model: Roland MDX-40/JWX-10 Subject: Lubricating Guide Rails Date: 10/12/2007 Author: PG

4. Place small amount of grease (Part # 21675102) on finger and spread a **light** coating on the guide rails.



5. Move carriage back and forth across the guide rails a few times.



6. Clean guide rails and remove excess grease using lint free rag.



- 7. Reapply a small amount of grease on finger and spread a **light** coating on the guide rails.
- 8. Repeat for other Axis.

Disclaimer: All of the information contained in this document is based on the information available at the time of its creation. In no event will Roland ASD be liable to you for any damages, including damages for loss of business profits, business interruption, loss of business information and the like arising out of the use of or inability to use these materials.